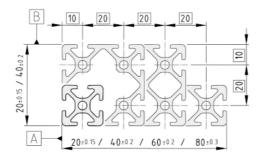
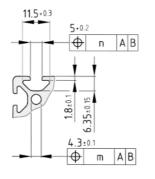
## **Profiles 5**



## Core Bore and Groove System



Modular dimension/position and dimensional and positional tolerances of grooves and core bores as a function of the profile's exterior dimension.

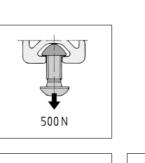


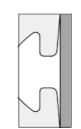
The ø 4.3 mm core bore for M5 is reborable up to max. ø 6 mm or M6.

	Positional tolerance	
	Groove [n]	Core bore [m]
Profiles 5		
20x20	0.15	0.20
40x20, 40x40, 60x20, 60x40, 80x20	0.15	0.30

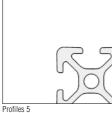
## **Tensile Loading**

Geometry





Incline of groove flank: Profiles 5 = 0.10 mm



Profiles 5 with closed grooves